Employment Impacts of a Large-Scale Deep Building Energy Retrofit Programme in Hungary

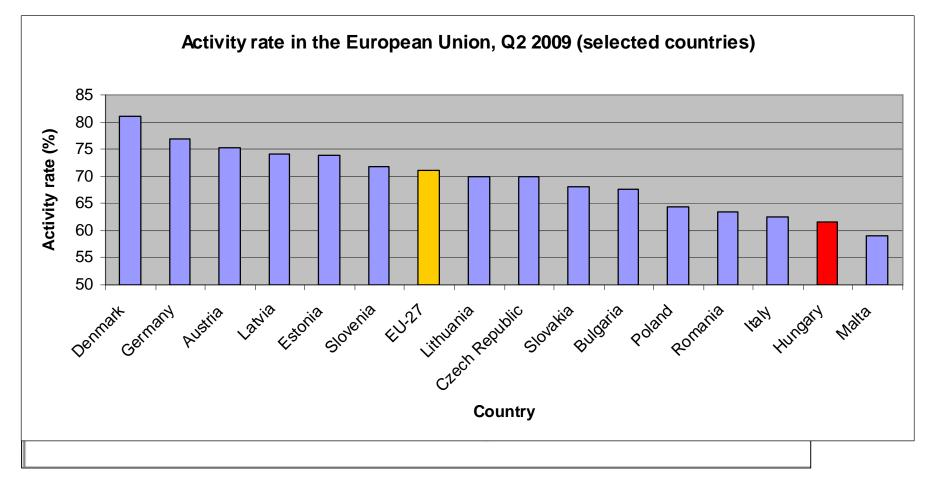
Center for Climate Change and Sustainable Energy Policy

CENTRAL EUROPEAN UNIVERSITY

Sergio Tirado Herrero

8th JRC Workshop of Energy Efficiency in Buildings Moscow, September 2-3, 2010





Households' specific energy consumption (kWh/m2a) scaled to EU average climate. Hungary vs. CEE Member States. Average 2000-2007 Source: own elaboration based on data retrieved from the ODYSSEE database



The project in a nutshell

Objective: to gauge the net employment impacts of a large-scale deep building energy-efficiency renovation programme in Hungary

Scope of the research:

- Type of buildings: residential and public buildings (no industrial or commercial)
- Type of renovation: reduce demand for heating (no appliances)
- Employment effects: direct, indirect and induced

Expected results:

- Non-employment results: investments involved, reduction in energy consumption and CO2 emissions, energy cost savings
- Net impacts on Hungarian labour market

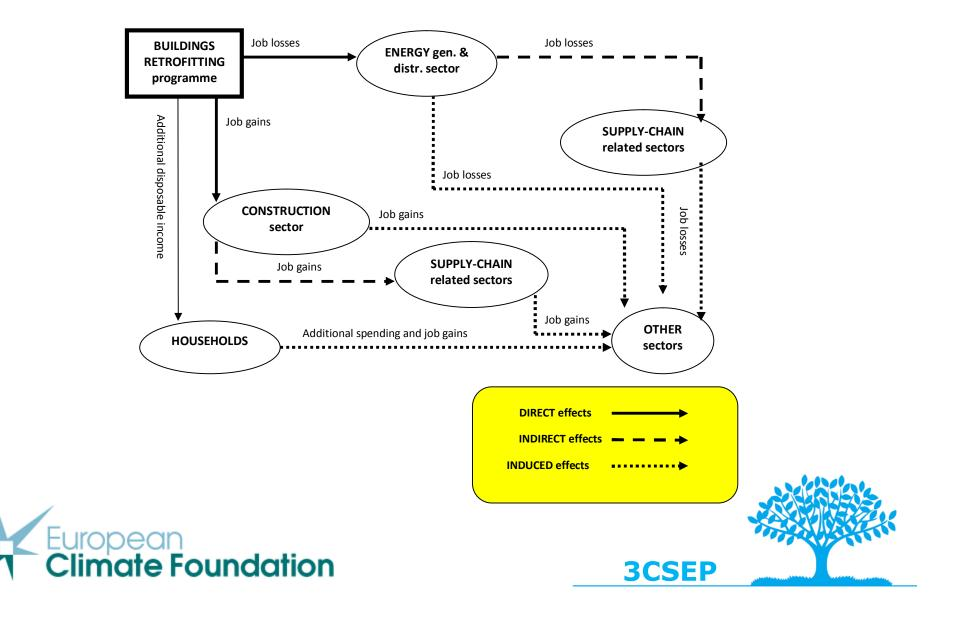
Two phases:

- Preliminary results: 22 March 2010
- □ Final report: June 8 2010 (revised results)



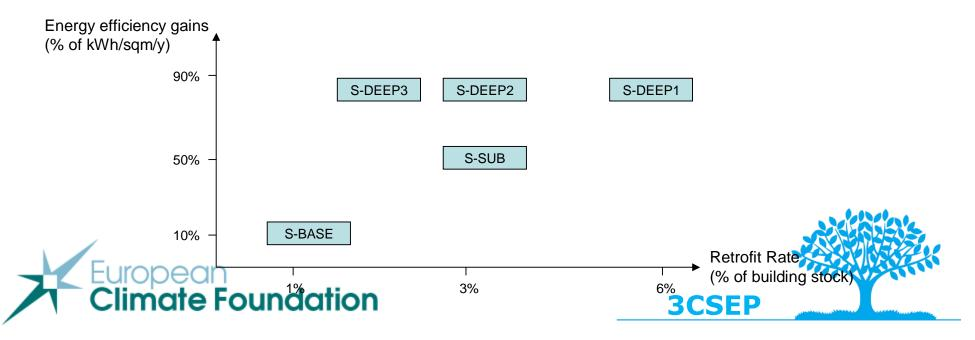


Employment Effects: Overview



Scenarios considered

Scenario	Description	Retrofit rate	Type of retrofits	Forecasted completion
S-BASE	Baseline scenario: no intervention	1.3% of the total building stock (around 4.5 million square metres a year, equivalent to 55,000 dwellings)	"Business as usual" retrofits	N/A
S-DEEP1	Deep retrofit with fast implementation rate	Around 20 million square meter (equivalent to 250,000 dwellings) per year	Deep retrofits	18 years
S-DEEP2	Deep retrofit with medium implementation rate	Around 12 million square meter (equivalent to 150,000 dwellings) per year	Deep retrofits	28 years
S-DEEP3	Deep retrofit with slow implementation rate	Around 8 million square meter (equivalent to 100,000 dwellings) per year	Deep retrofits	41 years
S-SUB	Suboptimal retrofit with medium implementation rate	Around 12 million square meter (equivalent to 150,000 dwellings) per year	Suboptimal retrofits	28 years



Methodology: building stock model

Data on the building stock

□ # units, size, specific energy consump. for heating

Novikova (2008), Korytarova (forthcoming)

Ramp-up period: progressive implementation rates

Costs of suboptimal and deep renovations

Lit. review, case studies

Best-case approach for deep (e.g., SOLANOVA)

Decreasing cost for deep renovations: learning factors

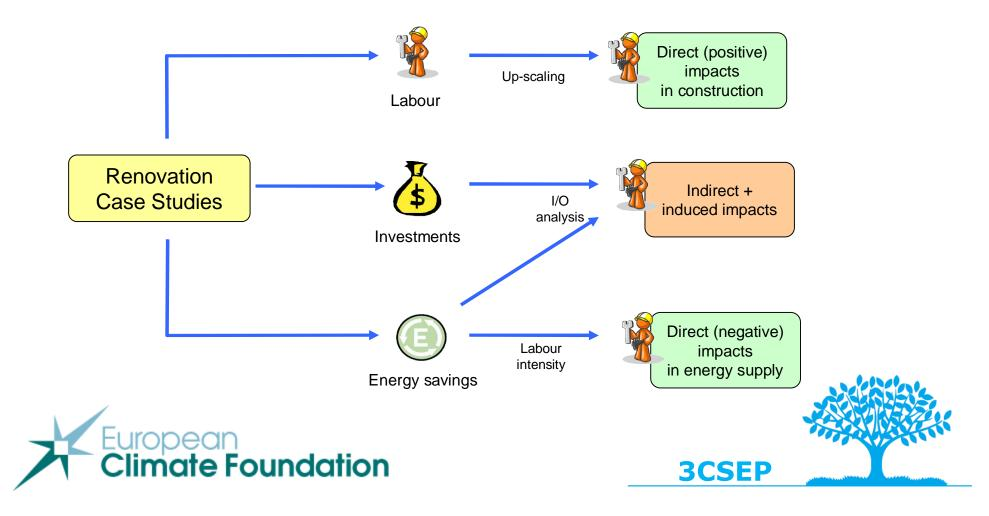
Energy prices

Increase in real energy prices estimated from KSH and IEA.

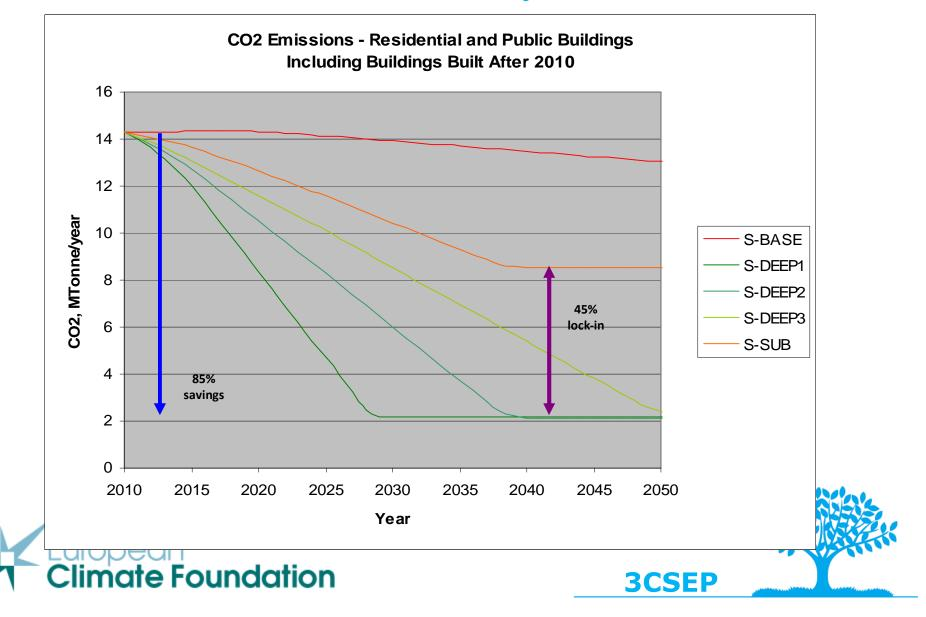


Methodology: employment impacts

Mixed: Up-scaling + Input-Output analysis

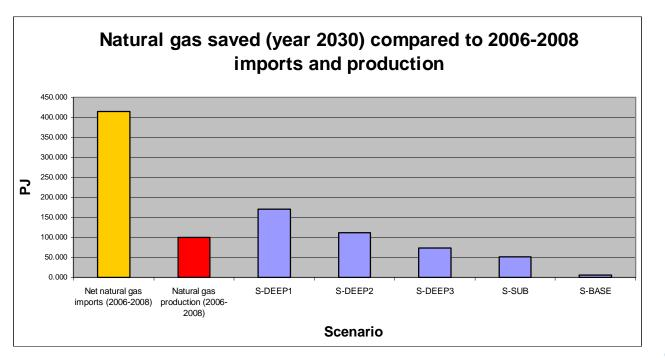


Scenario results: CO2 emission reductions until 2050: 45% locked in by S-SUB scenario



Energy security benefits

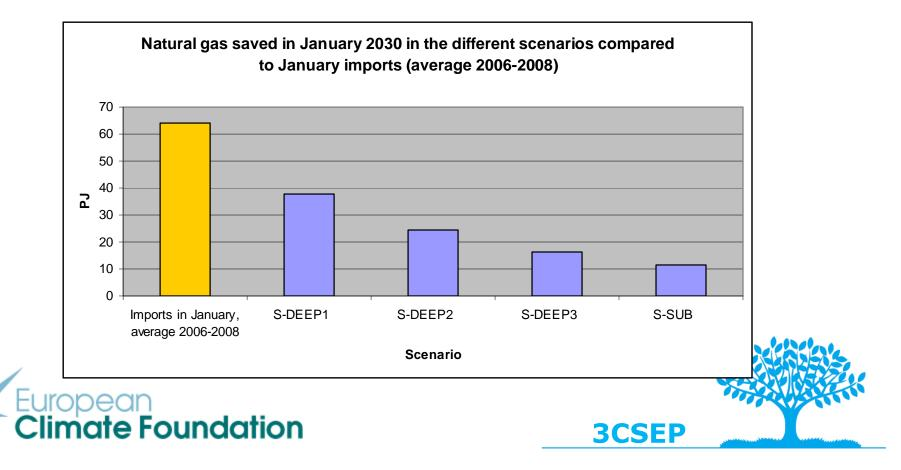
- Reduced import of natural gas (NG)
 - At the end of their implementation, the deep renovation scenarios can save up to 39% of the NG imports in Hungary (2006-2008 levels).
 - The natural gas saved in 2030 is the same order of magnitude as Hungary's NG production (2006-2008 levels)



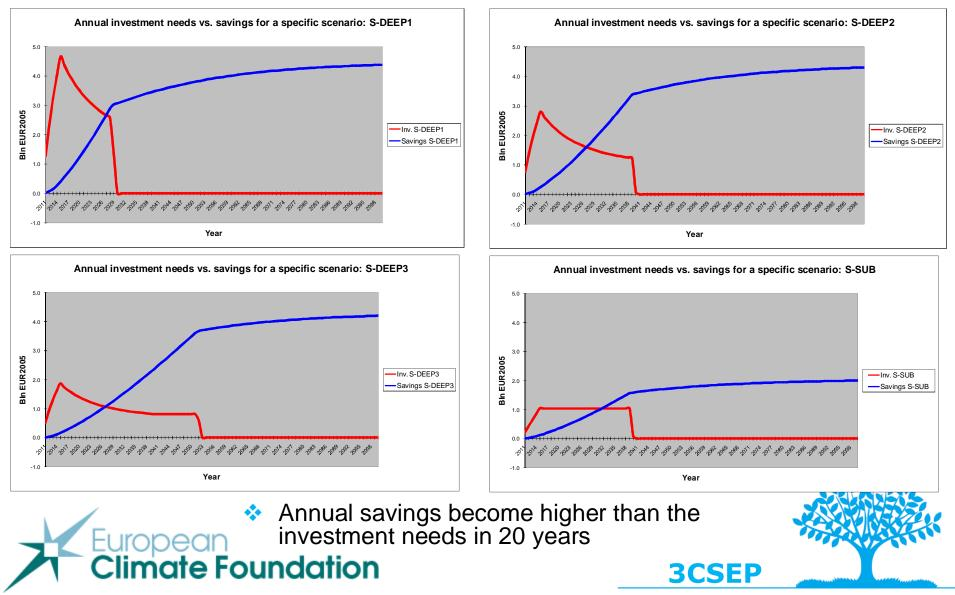


Energy security benefits (2)

In January - peak month for imports - the energy savings achieved by 2030 would be equivalent to between 59% (S-DEEP1 scenario), 26% (S-DEEP3 scenario) and 18% (S-SUB scenario) of the natural gas imports recorded for that month

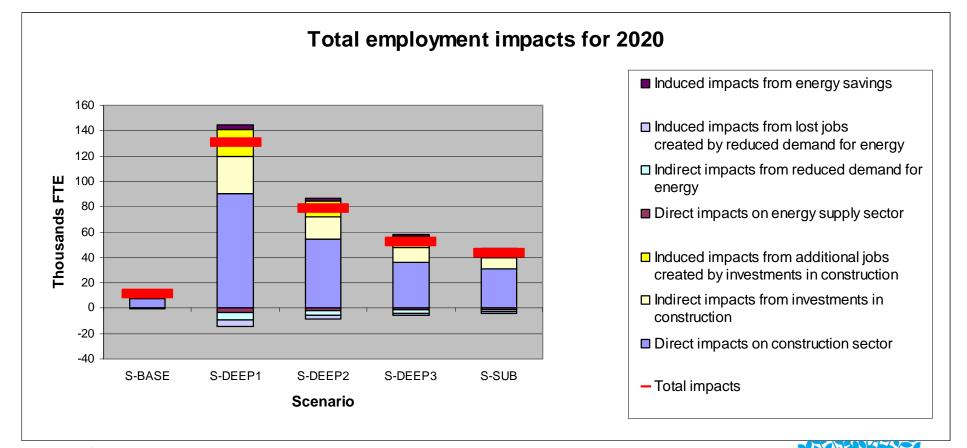


Scenario results: annual investment needs vs. energy cost savings



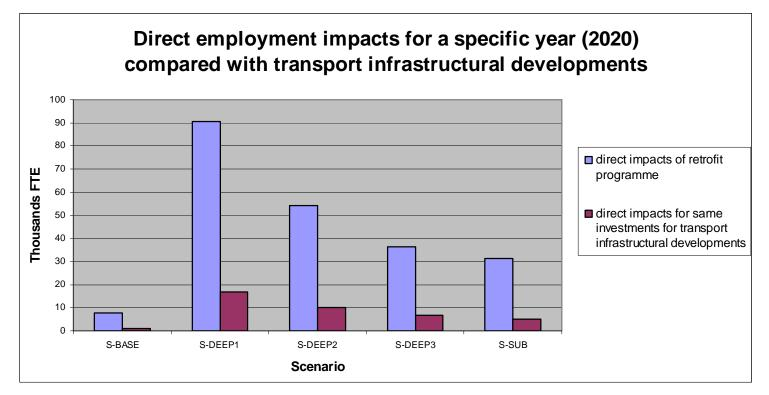
Total net employment impacts: snapshot in 2020

- Direct effects
 - Calculated with bottom-up method
- Indirect + induced effects
 - Application of I/O tables
 - Indirect + induced impacts have the same order of magnitude as the direct impacts





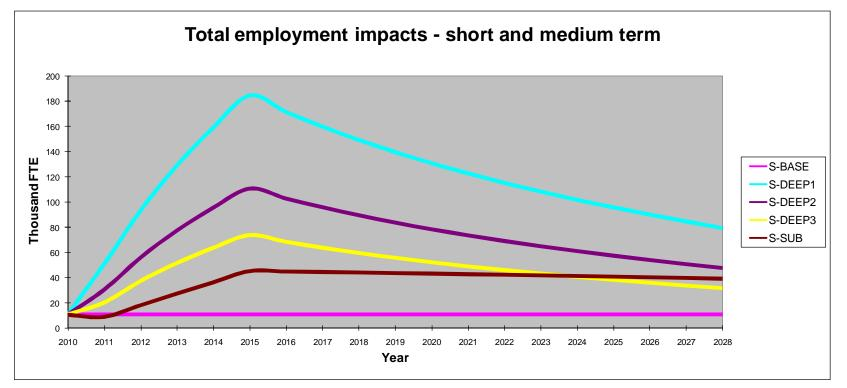
Direct employment impacts: comparison with other investments



- Labour intensity in renovations is higher than labour intensity in many other sectors
- E.g., many more jobs would be created with these programmes than if the money was spent in building highways or similar infrastructures



Net employment impacts in construction: medium-term view



- The initial increase shows the ramp-up period
- The subsequent decrease is due to the learning factor
 - Productivity increases
 - Therefore costs and labour intensities decrease
 - There is practically no learning factor in S-BASE and S-SUB: the technologies are mature





Further issues

Distributed geographic effects

- The buildings are renovated throughout the country
- U Work is mainly done by SMEs
- Induced consumption is also distributed

Durability of effects

- Such a programme lasts **20-30 years**, effectively a worker's lifetime
- Employment effects in the energy sector
 - Large fixed costs in the energy sector: Job losses are probably in "lumps" – e.g. power stations still need people to maintain them, even if the demand is lowered
 - Some increase in energy demand is expected from other sectors (e.g. commercial, manufacturing) which will compensate the losses from residential sector: rebound effect





Further issues (2)

Supply of labour

- □ There is availability of labour in Hungary for all skill levels
 - Entrepreneurs, professionals
 - Skilled, unskilled among unemployed and inactive
- However, these workers need to be attracted to the construction industry
 - Training
 - "Promotion" of the sector
 - Possibly higher wages (at least in the beginning)
- Population aging
- What if there is no sufficient labour supply?
 - Guest workers might be brought in
- Such a large-scale program is likely to raise the wage level in the country
 - Increases the costs of the project
 - □ Increases the costs of other investments (because opportunity costs are higher)
 - But also increases consumption (hence more induced effects)
- Supply of materials
 - Manufacturing must keep up with the increased demand from construction sector



Further issues (3)

Grey labour

Opportunity for the State to increase the control on grey labour in construction

Fuel poverty

- Such a programme has the potential of eradicating fuel poverty
- Great attention has to be put in financing, especially for the lower income households

Real estate markets

- The value of buildings increases
- The lifetime of buildings is extended





Financing

Such programme will need a vast amount of financing
E.g. in 2020:

S-DEEP1 – 3.5 B€₂₀₀₅ (13% of 2009 HU budget)

S-DEEP2 – 2.1 B€₂₀₀₅ (8% of 2009 HU budget)

S-DEEP3 – 1.4 B€₂₀₀₅ (5% of 2009 HU budget)

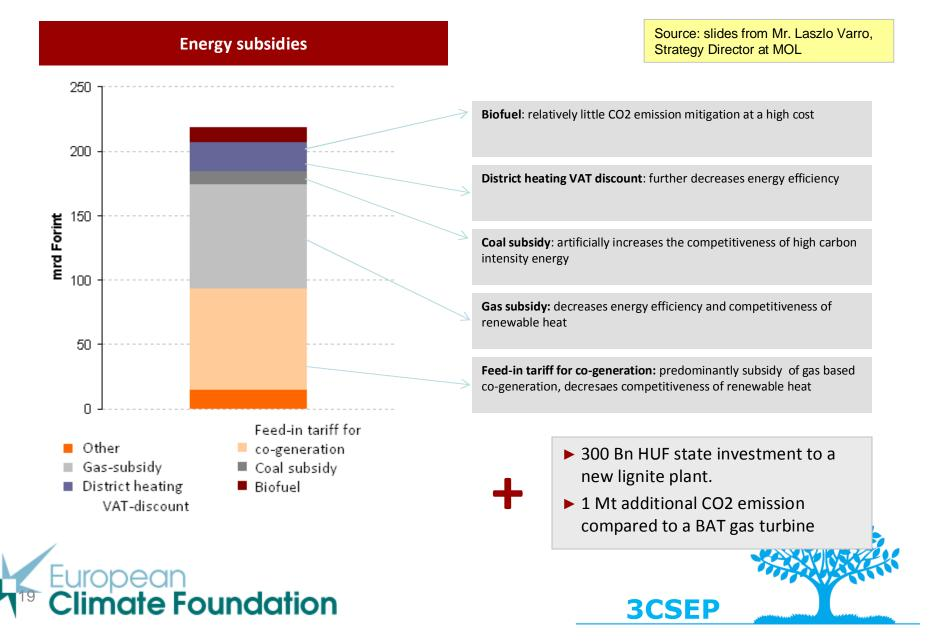
- The energy savings are higher than the investments, but they accrue later
- However, at least part of the initial funds can come from:
 - **EU funds** (up to 400M€ per year)
 - Redirecting the current energy subsidies (about 800M€ per year)

3CSEP

An ESCO-type scheme of financing in which part of the savings go into repaying the investment costs



Energy subsidies in Hungary



Summary of results: conclusions

- Deep renovation scenarios deliver higher climate and energy benefits as compared to suboptimal renovation scenarios
 - Deep retrofit scenarios can save 85% of energy use and relative carbon emissions
 - A suboptimal scenario locks in 45% of 2010 heating-related emissions
 - Deep retrofit scenarios can reduce up to 39% of annual natural gas needs in 2030, 59% in the critical month of January (compared to average 2006-2008 values)
 - □ A suboptimal scenario will reduce imports of 10% only (18% in January)
 - The construction sector has the opportunity of learning new techniques which will inevitably be state-of-the-art in a few years
- Employment impacts are highly positive in the short to medium term, especially for deep renovation scenarios
 - 131,000 jobs created in S-DEEP1, 78,000 in S-DEEP2, 52,000 in S-DEEP3, 43,000 in S-SUB
 - Around 38% are indirect and induced effects in other sectors
 - Labour intensity in deep retrofit is higher than if the money was invested in other initiatives (e.g., 5 times higher than road construction)
- The major issue is financing
 - The renovation programmes would have a high impact on the state's budget (up to 13% for S-DEEP1, 8% for S-DEEP2, 5% for S-DEEP3)
 - However, a large amount of money (up to 1 billion Euros) can come from the EU or from redirecting current energy subsidies (e.g. to gas and district heating)
 - Part of the initial investment costs can be financed by a pay-as-you-save financing scheme



Summary of results: recommendations

- To promote a deep renovation program with a less ambitious rate of renovation
 - □ e.g. S-DEEP3 (2.3% of the floor area, 100,000 dwellings-equivalent)
 - 52,000 jobs created by 2020
 - Less than 2 Billion Euros of peak annual investment, 1 bln in later progam phases
- The employment impacts are slightly lower but sustained: no shock in the economy and in the industry
 - □ The slower rate of renovation allows for a "smooth" transition period
 - Time is allowed for the firms to learn, train employees and increase production of materials
 - □ The learning factor ensures that the costs become lower throughout the years
 - The investment shock is reduced
 - Less money is "locked in" on renovations which could have been less expensive in following years
 - Labour supply issues and wage effects are reduced
- The public administration should be involved in planning and financing
 - To assure that deep renovations and thus savings are achieved
 - To reduce potential supply bottlenecks





From research to policy-making...

Timeframe of the project

- March-June 2010 (comissioned by ECF Feb. 2010)
- General elections in Hungary: April 11-25, 2010
- New government formed on May 29, 2010.
- Presentation of results: June 8, 2010

Policy impact

- Late June 2010: the new Hungarian government announces a new, more ambitious renovation programme for the residential sector:
 - 100,000 units per year, increasing up to 150-200,000 units per year
 - Complex renovations: 70-80% target energy savings (previously up to 50%)

3CSEP

Hungary taking leadership in advanced EE solutions for the buildings sector



Employment Impacts of a Large-Scale Deep Building Energy Retrofit Programme in Hungary

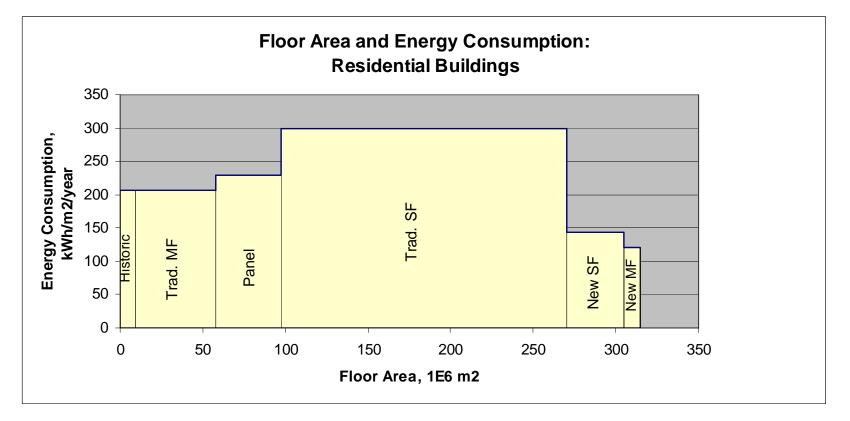
Center for Climate Change and Sustainable Energy Policy

CENTRAL EUROPEAN UNIVERSITY

Thank you for your attention

http://3csep.ceu.hu/ 3csep@ceu.hu

Residential Building Stock Current Characteristics

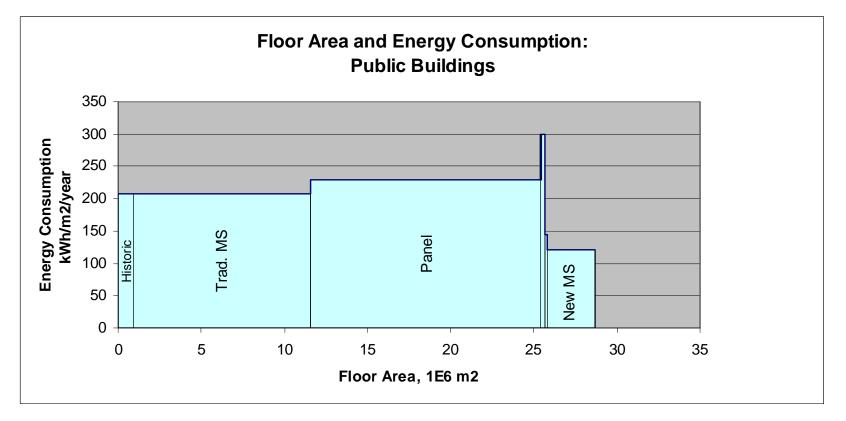


Total Energy Consumption: 58 TWh/year





Public Building Stock Current Characteristics



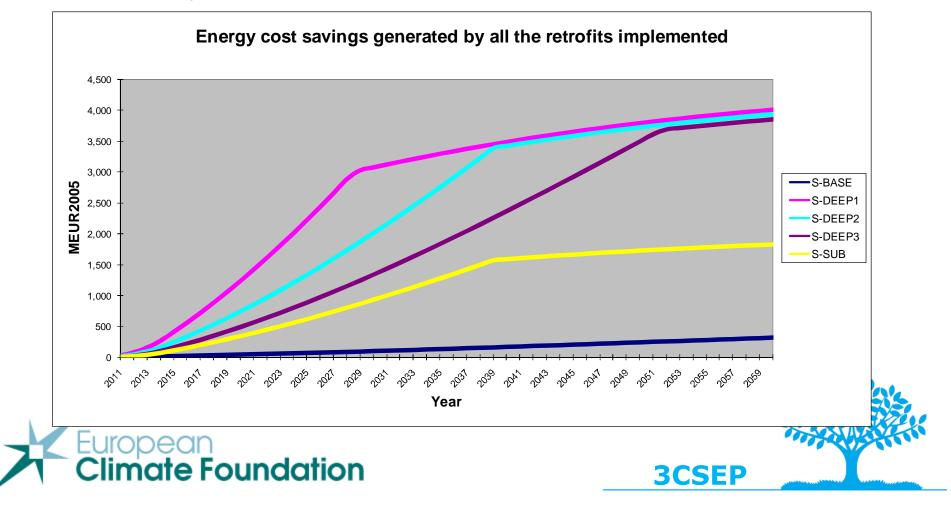
Total Energy Consumption: 5 TWh/year



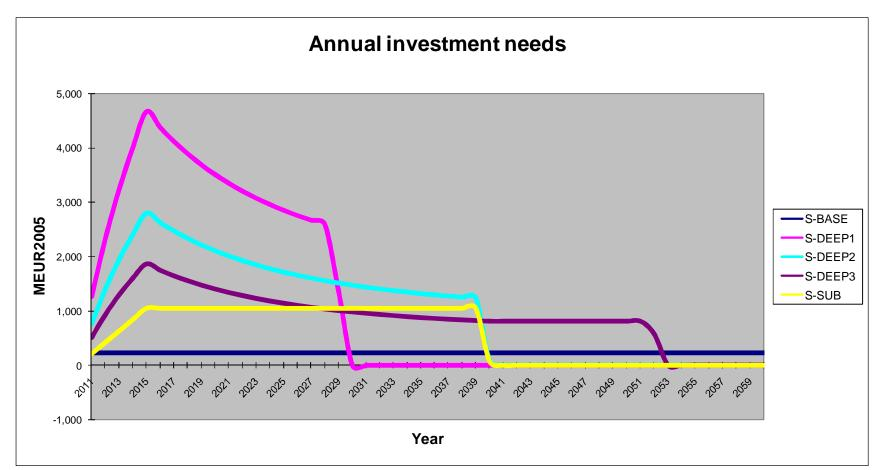


Scenario results: energy cost savings

Energy savings generated each year by all retrofits implemented until that year



Scenario results: Investments for the programme

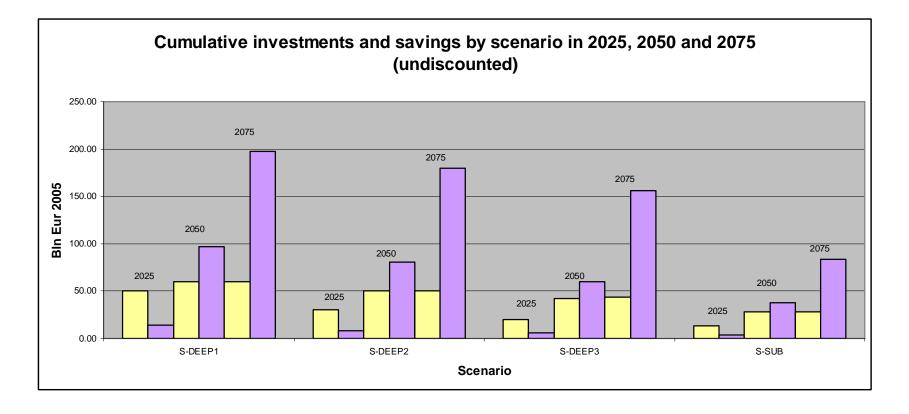


- Initial 5-year ramp-up period
- Subsequent decrease thanks to learning factor





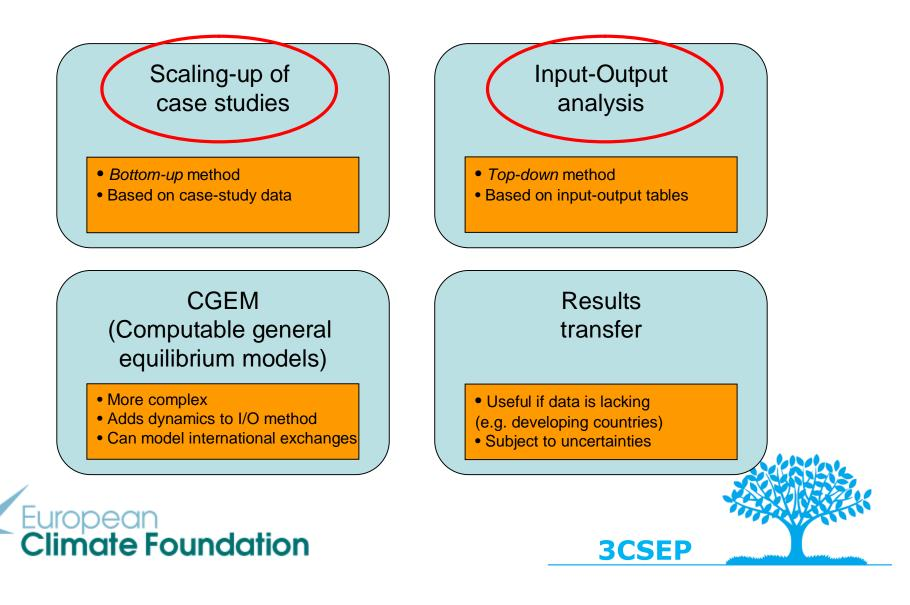
Cumulative investments and savings (undiscounted)



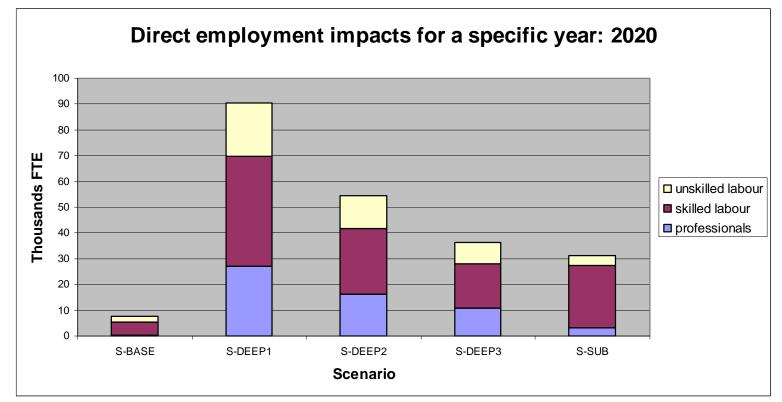




Employment effects: available methodologies



Direct employment impacts in construction per skill: snapshot in 2020



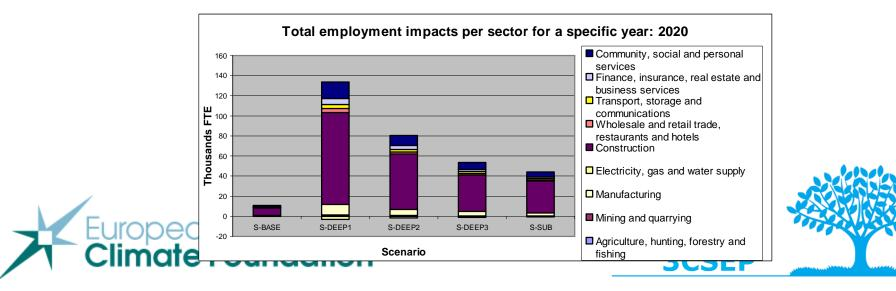
The effects on professional labour are highest in the deep renovation scenarios



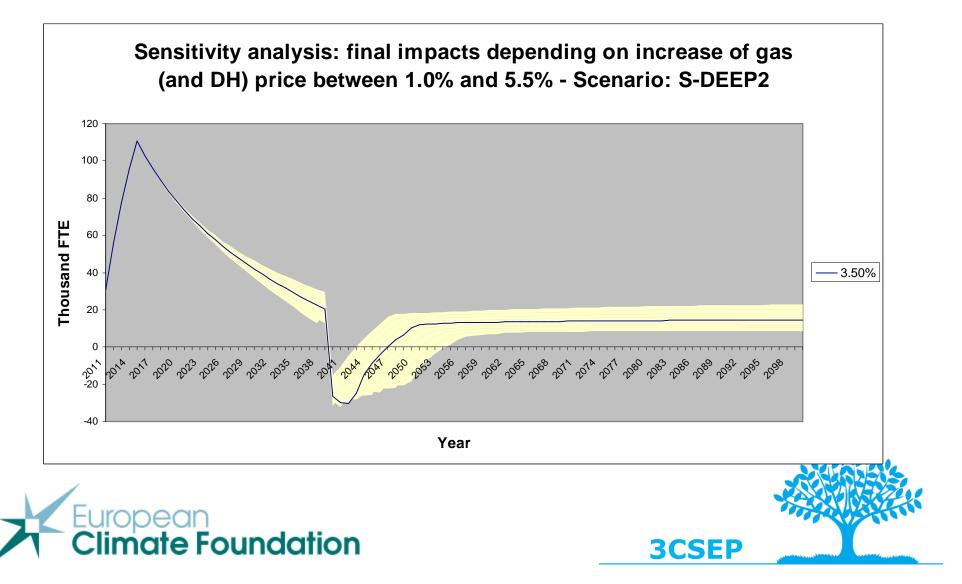


Total net employment impacts divided by sector: snapshot in 2020

Thousands FTE	S-BASE	S-DEEP1	S-DEEP2	S-DEEP3	S-SUB
Agriculture, hunting, forestry and fishing	0.1	0.5	0.3	0.2	0.2
Mining and quarrying	0.0	0.7	0.4	0.3	0.2
Manufacturing	0.7	10.5	6.3	4.2	3.2
Electricity, gas and water supply	-0.1	-3.1	-1.8	-1.2	-0.8
Construction	7.7	91.8	55.1	36.7	31.7
Wholesale and retail trade, restaurants and hotels	0.3	3.6	2.2	1.4	1.1
Transport, storage and communications	0.3	4.2	2.5	1.7	1.3
Finance, insurance, real estate and business services	0.5	5.8	3.5	2.3	1.8
Community, social and personal services	1.5	16.7	10.0	6.7	5.0
Total	11.0	130.7	78.4	52.3	43.4

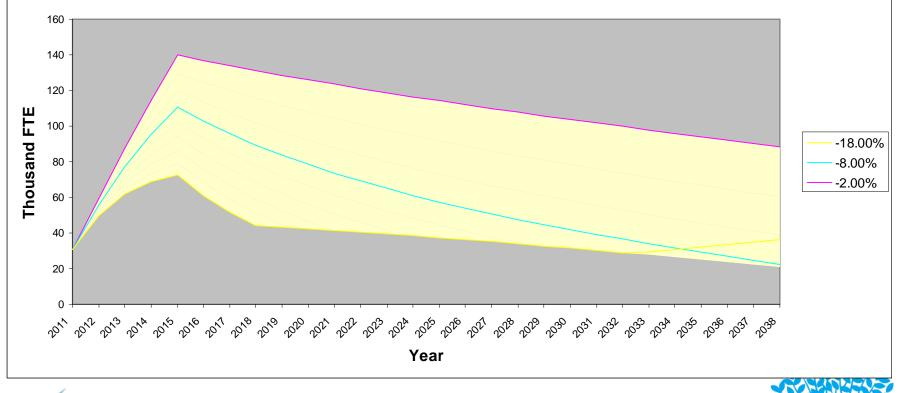


Sensitivity analysis: variation of increase of energy prices



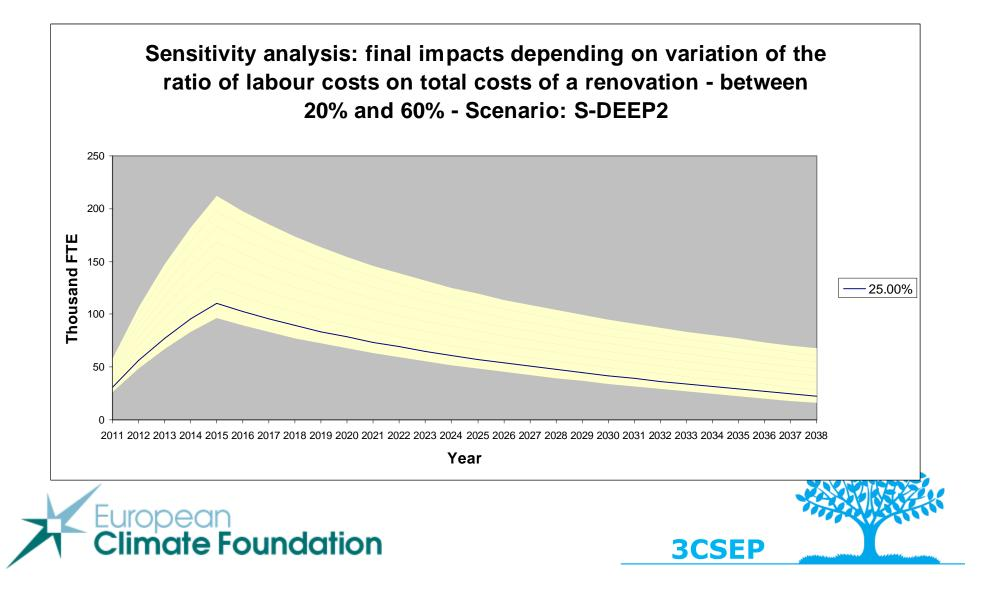
Sensitivity analysis: variation of learning factor

Sensitivity analysis: final impacts depending on cost variation between -2% and -18% of the estimates - Scenario: S-DEEP2





Sensitivity analysis: variation of ratio labour costs / total costs



Results compared with other investment initiatives

The scenarios have an average FTE generated (direct + indirect + induced) per Million Euro invested much higher than the studies reviewed

Deep renovation scenarios	FTE generated (direct + indirect + induced) per M€ invested in 2020
S-DEEP	37.3
Studies reviewed	
Energy effciency/Bldgs. retrofit	17.07
Other mitigation	15.56
Non-energy related activities	21.64

